
Welcome to your new Mac mini. We'd like to show you around.











Let's get started

account for your Mac.

You'll also be able to log in with your Apple ID. This allows you to shop the App Store, iTunes Store, and Apple Online Store. It lets you keep in touch using Messages and FaceTime. And it lets you access iCloud, which is automatically set up on your Mac in apps like Mail, Contacts, and Calendar. If you don't have an Apple ID, you can create one in Setup Assistant.





Quick Start Guide

Hello.

When you start your Mac mini for the first time. Setup Assistant helps you get going. Just follow a few simple steps to guickly connect to your Wi-Fi network, transfer your stuff from another Mac or a PC, and create a user

Let's get moving

It's easy to move files like documents, email, photos, music, and movies to your new Mac from another Mac or a PC. The first time you start your new Mac, it walks you through the process step by step. All you have to do is follow the onscreen instructions.

If your Mac mini shipped with OS X Server, the Server application will open and walk you through the configuration process.

Welcome 597 See 2 • • é



Get to know your desktop

The desktop is where you can find everything and do anything on your Mac The Dock at the bottom is a handy place to keep the apps you use most. It's also where you can open System Preferences, which lets you customize you desktop and other settings on your Mac. Click the Finder icon to guickly get to all your files and folders.

The menu bar at the top has lots of useful information about your Mac. To check the status of your wireless Internet connection, click the Wi-Fi icor Your Mac automatically connects to the network you chose during setup.



iCloud

iCloud stores your music, photos, documents, calendars, and more. And it wirelessly pushes them to your Mac, iPhone, iPad, iPod touch, and even your PC. All without docking or syncing. So when you buy a song on one device, it's instantly available on all your other devices. When you adjust your calendar, all your devices stay up to date. And with Photo Stream, your latest photos appear everywhere you want to see them, automatically To customize your iCloud settings, open the Apple menu, choose System Preferences, and click iCloud. Then sign in with your Apple ID and choose the iCloud features you want to use.





Launchpad is the home for all the apps on your Mac. Just click the Launchpad icon in the Dock. and your open windows are replaced by a full-screen display of all your apps. Arrange apps any way you want,

group them together in folders, or delete them from your Mac. When you download an app from the Mac App Store, it automatically appears in Launchpad.



Mission Control gives you a bird's-eye view of everything running on your Mac. Click the Mission Control icon in the Dock, and your desktop zooms out to display all the open windows in every application, all your full-

screen apps, and Dashboard, the home of mini-apps called widgets. Click anything to zoom in on it. Think of Mission Control as the hub of your system—view everything and go anywhere with just a click.







Click the Safari icon in the Dock and surf the web quickly and easily with Multi-Touch gestures. Scroll up or down with one finger on Magic Mouse. Swipe right and left with two

fingers to go back and forth between pages. Hold down the Control key and scroll with one finger to zoom in and out.



Mail lets you manage all your email accounts from a single, ad-free inbox, even when you're not connected to the Internet. It works with most email standardsincluding POP3 and IMAP—and

popular email services like Gmail, Yahoo! Mail, and AOL Mail, You can also use Mail with the free me.com email account you get with iCloud. The first time you open Mail, Setup Assistant will help you get started.



With iTunes, you can organize and play your digital music and videos on your Mac. And you can shop the iTunes Store for new music,

movies, TV shows, books, and mor iTunes is also where you'll find the App Store for iPad, iPhone, and iPod touch.



Keep track of your busy schedule with Calendar. You can create separate calendars—one for home, another for school, a third for work. See all your calendars in a single window or choose to see only the calendars you want. Create and

60			R.M.
Reading List	Top Si	tes	Full-screen view
Click the glasses icon to	Get a	guick overview	Click the full-screen butto
save pages to read later.	of the most o	sites you visit often.	to go full screen.
🐮 Safari File Edit View History Bookmarks			⑤《穿 +0) 匾 Mon 9:41 AM C
O O		et Travel Guides and Travel Information	C Reado
Cear All All Unread Add Page	Coogle Maps YouTube		
Why They're Called Cage the Bephanet - spin.com Jap the Displace Writeres to the weekly SPIs.com prior. Share The Bearl's with we get the	onety planet		6.
Hidden flavours of Paris lonelyplanet.com w/30, 2011 5:00:33 AM in this excerpt from the ex 2010 part of	ione Destinations - Community	 Shop Hotels & hostels Travel services 	Register Sys is
Lexus LFA cooliunting.com factor that weak hard a supercar, but for the task hard and areas of the forticianti- Diverse from a Flower Factor and Spaceon to wait I strete for factor factor for surges gas.		Actor	WHERE DO YOU WANT TO TRAVEL?
	ife near the Nort		
	1 1 2 2 4 4 7 P	- 1	Find a destination Ge
	Jodates for travellers	WHERE TO GO WHEN Where to go in December	IN OUR SHOP
	Could Big Ben become London's own liabing search (MSABC) UES (Peston Deal Station on 14 risk" morument (sk) (BBC) Key Visits to dime mer Cabil Rights (MSABC) Ty Matali in deal graffington Post) Aldines go in to bel over EU carbon se (CNN)		ForLard Districtions

One-stop en View all you Mail for one	ir accour		
E Show Courts (4) for by Date -	Sent Notes Flags	red .	
AJ Malorano Meeting changed I just wanted to let you know that the scheduled for Wednesday has been	10.37 AM	Heather Landers Re: Guatemala Trip Phote To: Ryan Orr	
Danielle Durr & Creative brief Hi, al. The brief for next month's kic Please take note of the dates, as the	to to attached.	Cc: Michael O'Neal, Kevin That's a great idea, Ryan.	
Meghan Racke d ² Sun, sand, and suff Here's a photo of us on our last day a trip this has been? You would net to		Ryan Orr	
Gilbert Solano Be: Recipe Those are difficult to mess up, so I to be OK. I den't have the recipe here.		Re: Guatemala Trip Photo To: Michael O'Neal Co: Heather Landers , Key	

Ari Bohn Ar: Concert tonight tat sounds great. I can b

Enrique de la Hueiga

Zach Friedman

Joe Jezowski C Design dass If anyone is still interested in today's design des by the study and son us helice 3 to

🛆 🔀 😒

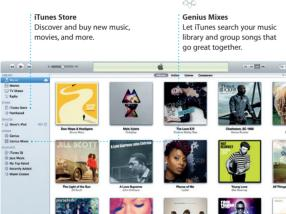
Conversation view See all the email messages from a conversation thread.

Search Ouickly narrow search results to find exactly what you want.

June 11, 2012 7:24 AM We can start locking at dates and week. It will be even more for with all four of us June 11, 2012 7:22 AM 1 Yeah, you would've loved it, Michael. We spent most of the vacation hiking, but we had a few days where we just hung out in the city. If we put a trip together for next year, I'm definite is, Take it easy! June 11, 2012 7:11 AM Hide Details

1 Atautrent, 1.3 MB Save + Oulck Look week. Wish you could've come along. Hope all is





102 album 3 days 1324.07

Multiple calendars Access all your calendar from one place.



send invitations using contact in from the Contacts app, then see who has responded. Use iCloud to update calendars on all your devices automatically or share calendars with other iCloud users.



Just log in with your Apple ID, and you can send unlimited messages including text, photos, videos, and more to your friends on a Mac. iPad. iPhone, or iPod touch. With iCloud, you can start a conversation on one

device and pick it up on another. And if you want to talk to someone face to face, you can start a video call* just by clicking the FaceTime icon in the top-right corner of the Messages window.



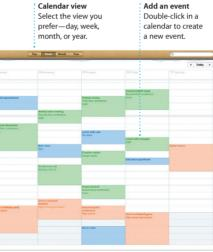
iPhoto is the best way to organize. browse, edit, and share your photos on your Mac. You can organize your photo library by Faces, Places, and Events. To send photos by email or publish them to Facebook, just

select the photo and click Share in the bottom right of your screen Or click Create to turn your favorit shots into photo books, calendars and cards.

iMovie 🔨

iMovie puts all your video clip in one place and gives you the editing tools and special effects you need to quickly turn them into something memorable. You can make great-looking movies

or even Hollywood-style movie trailers with just a few clicks. And iMovie lets you import video from most popular digital video cameras or your iPhone, iPad, or iPod touch.



Replies in progress Three dots mean your

FaceTime See when your Start a video call friend is typing a reply. message has arrived. right in Messages.

To: Laura Han, AJ Malorano Jun 6, 2012 (het Jun The Laura Han 9-11 Great. Made it to the beach yet? Natalia Maric Nos. Have furt Chris DelVille......

Events Double-click any Even to browse photos

iPhoto can even organize Create books vour photos based on who's in them.

cards, and calendars





















Project browser

Simply drop your clips

in a project to create



*Requires FaceTime-enabled device for both caller and recipient. Not available in all areas.



The Mac App Store is the best way to find and download thousands of apps for your Mac, from games and social networking to productivity apps and more. New apps install in one step to Launchpad. You can install apps on every Mac authorized its icon in the Dock.

for your personal use and even download them again. The Mac App Store lets you know when app and OS X updates are available, so you always have the latest versions. Open the Mac App Store by clicking

Event browser Your imported videos

appear here so you can access all your clips



Discover new apps Browse thousands of apps and download them straight to Launchpad.





An important note

Please read this document and the safety information in the Important Product Information Guide carefully before you first use your computer.

Learn more

You can find more information, watch demos, and learn even more about Mac mini features at www.apple.com/macmini

Help

You can often find answers to your questions, as well as instructions and troubleshooting information, in Help Center, Click the Finder icon, click Help in the menu bar, and choose Help Center.

OS X Utilities

If you have a problem with your Mac, OS X Utilities can help you repair your computer's hard drive, restore your software and data from a Time Machine backup, or erase your hard drive and reinstall OS X and Apple applications. You can also use Safari to get online help. If your Mac detects a problem, it opens OS X Utilities automatically. Or you can open it manually by restarting your computer while holding down the Command and R keys.

Support

Your Mac mini comes with 90 days of technical support and one year of hardware repair warranty coverage at an Apple Retail Store or an Apple Authorized Service Provider Visit www.a for technical support on Mac mini. Or call Australia: (61) 1-300-321-456 New Zealand: 00800-7666-7666; Singapore: 800-186-1087 or (65) 6835-1812; Hong Kong: (852) 2112-0099; Malaysia: 1-800 803-638 www.apple.com/support/country

Not all features are available in all areas.

TM and © 2012 Apple Inc. All rights reserved. Designed by Apple in California. Printed in XXXX.